BUSINESS STATISTICS Structural Business Statistics

VOORBURG GROUP MEETING

22. SEPTEMBER 2010

© STATISTIK AUSTRIA



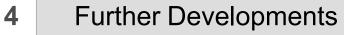
Die Informationsmanager

We move information.

www.statistik.at

Introduction

1	Organisational and Legal Framework	
2	Developments in Business Statistics	
3	Structural Business Statistics	





Organisational and legal framework Directorate Business Statistics Industry and Construction Trade and Services

-

Foreign Trade


Indicators, Analysis



www.statistik.at

Transport

Organisational and legal framework





Organisational and legal framework

Legal Framework

- Federal Statistics Act 2000
- European Regulations
 - SBS Recast Regulation
 - STS Regulation
 - Regulations concerning Classifications, Business Register, Statistical Units, National Accounts......

National Regulations for Business Statistics



Organisational and legal framework

Federal Statistics Act 2000

Statutory statistics and surveys

Better access to administrative sources

"Administrative data and all relevant information available from registers have to be made available to Statistics Austria free of charge"

Minimise response burden

"Statistical survey only if data are not available in administrative sources or estimation methods are possible"

Provide electronic questionnaires free of charge

Special publication obligations

"Main data free of charge on the internet"





- Dominance of requirements of the European Union
- Legal based statistics

Reduction of burden on respondents by

Sample surveys instead of censuses; reduction of burden of small enterprises

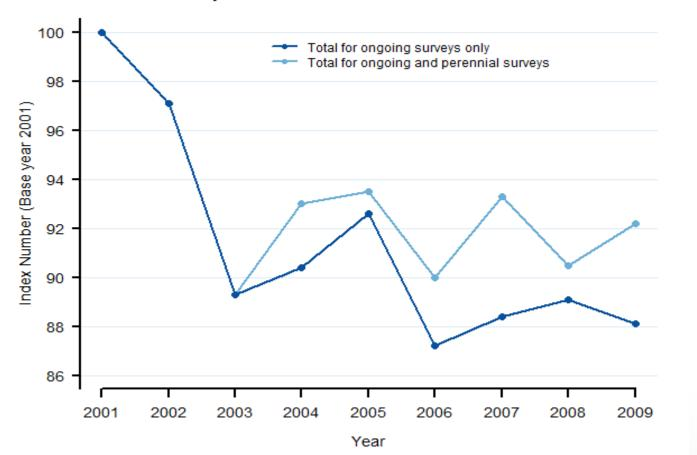
Electronic reporting (electronic questionnaires or online reporting)

Use of administrative sources and synergies between statistical surveys

Development of advanced estimation methods



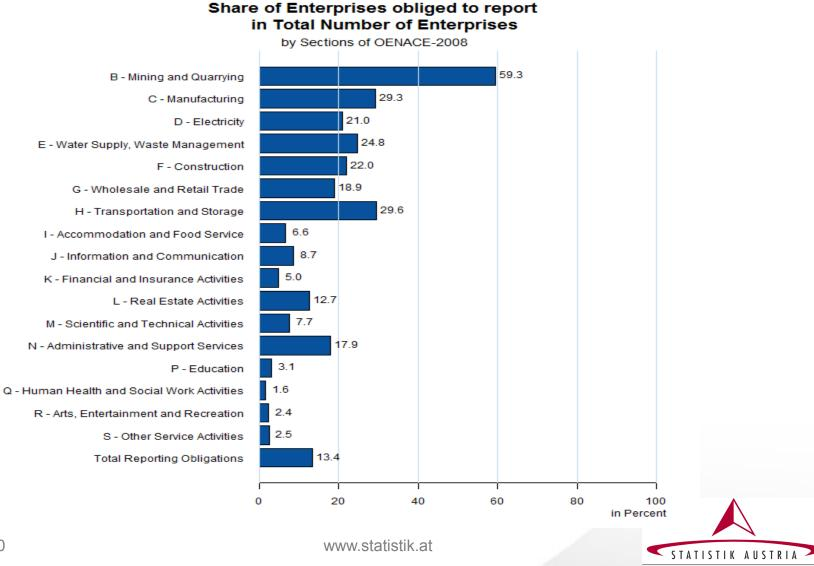
Response Burden Barometer 2001-2009

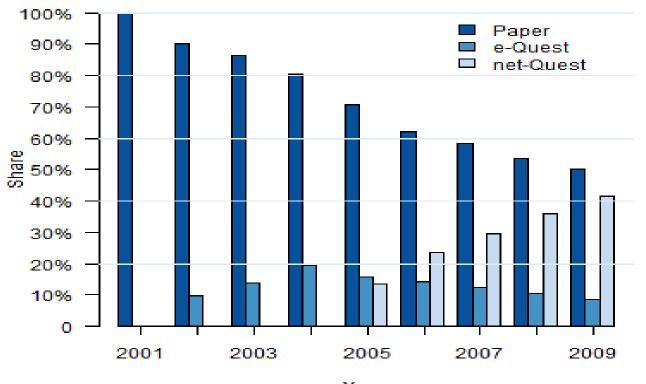




Number of enterprises in selected compulsory surveys of Statistics Austria - 2009	
Survey	Enterprises
Short Term Statistics (Industries and Construction)	12.602
Structural Business Statistics	35.103
Input Statistics	2.098
Intrastat	18.238
Transport	8.457
Labour Costs	7.364
Industrial Producer Prices	1.519
TOTAL	85.381







Reporting Devices

Year



STRUCTURAL BUSINESS STATISTICS

© STATISTIK AUSTRIA



Die Informationsmanager

www.statistik.at



What's Structural Business Statistics?

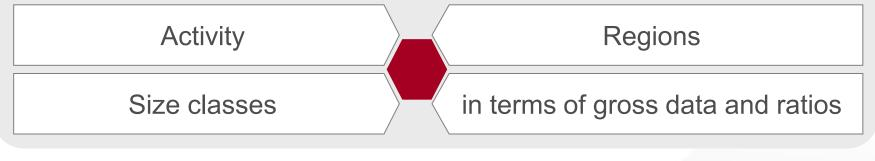
... is one of the most important business statistics about enterprises in Austria

SBS...

... is compiled on a yearly basis

... provides information about structure, activity and competitiveness and performance of businesses

... provides numerous variables (income and turnover, expenditures, value added, employment and investments) by



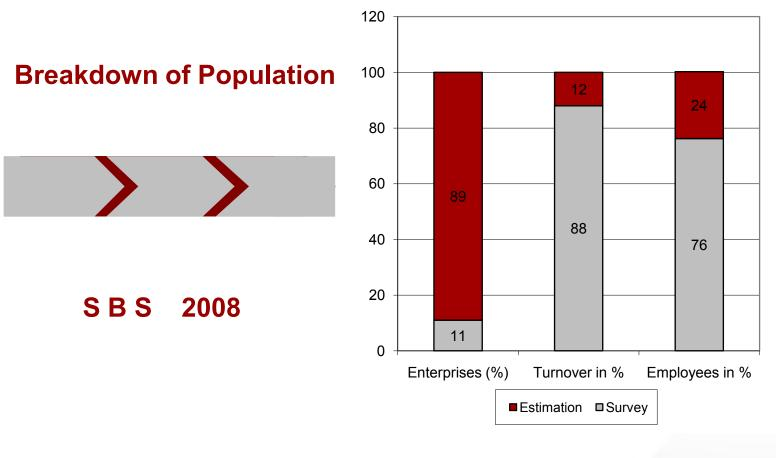




Historical Development of Structural Business Statistics in Austria

- Non agricultural Census 1995 = Census of all economic activities
- Sample surveys for the reference years 1997 2001
 - Reduced list of variables for small enterprises
 - Yearly rotation of sampled units
- Since 2002: Cut off survey and model based estimation of enterprises below thresholds
- From 2008 onwards:
 - Continuation of cut off surveys with higher thresholds
 - Implementation of NACE Rev. 2 (OENACE 2008)
 - SBS Recast Regulation





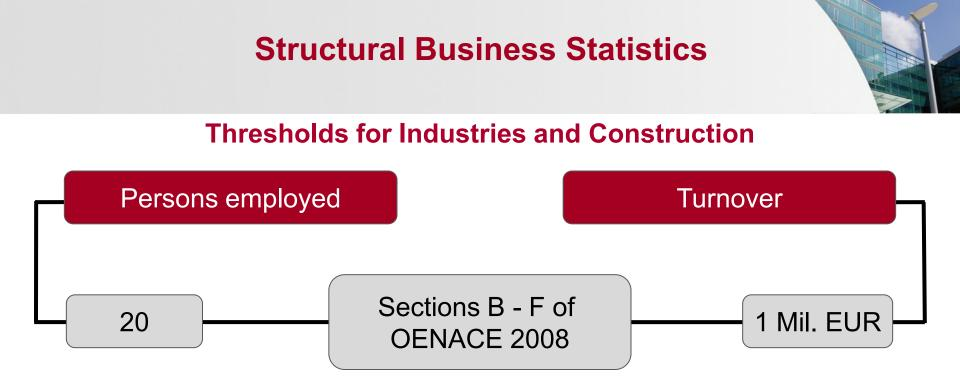
Breakdown of key data - SBS 2008



What is new from the reference year 2008 onwards?

Scope	Sections B-N, Division 95 of OENACE 2008		
Amendments in the list of variables	Deletions and Additions		
New thresholds	Additional and higher thresholds		
New Annex VIII for Business services	Turnover by products and clients		
Double reporting for 2008	Results by OENACE 2003 and OENACE 2008		

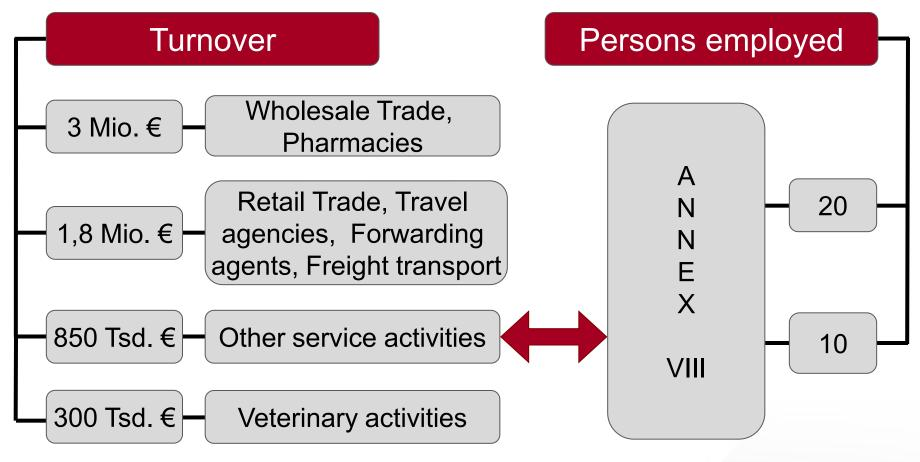




If coverage measured in terms of turnover is below 90 % of total turnover → turnover threshold becomes relevant in the economic activity in question



Thresholds for Services





New Annex in SBS RECAST

Business Services =Annex VIII

→ Most important extension of SBS from 2008 onwards

Purpose:

Supply of turnover by products (CPA) and clients for selected service activities





Annex VIII - Population

- Enterprises with 20 persons employed
- Disadvantage: only a small number of enterprises with more than 20 persons employed in some economic activities
- Insufficient coverage as well as distribution of products for purposes of services producer prices

Therefore:

- Additional employment threshold of 10 persons employed for some economic activities
- Requirements of SBS Recast and services producer prices are satisfied



Annex VIII - Thresholds

ÖNACE 2008	Employment Threshold			
58.2, 62.03, 62.09, 63.12, 70.21, 73.11-2, 73.12	10 persons employed +			
62.01, 62.02, 63.11, 69, 70.22, 71, 73.11-1, 73.2, 78	20 persons employed +			
Additional breakdown of turnover by products for about =				
Total number of enterprises	1.500			



Annex VIII – Coverage

Ecomomic activity	OENACE	Periodicity	from
Computer services	62, 58.2, 63.1	Annual	2008
Advertising	73.1	Annual	2008
Employment activities	78	Annual	2008
Legal services	69.1	Biennal	2008
Accounting, bookkeeping activities; tax consultancy	69.2	Biennal	2008
Management consultancy activities	70.2	Biennal	2008



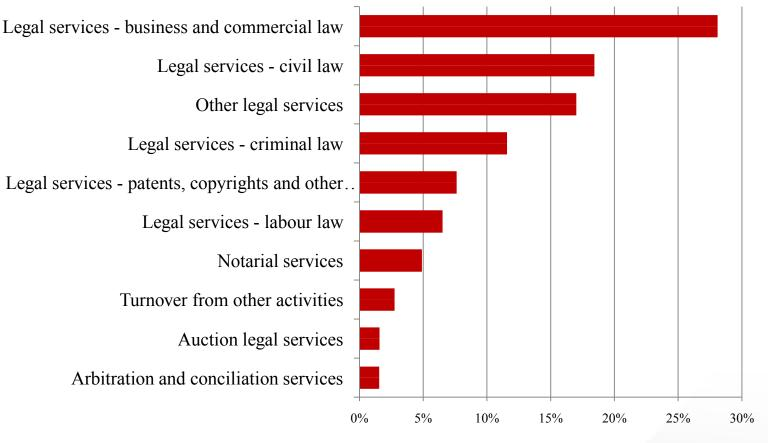


Annex VIII – Coverage

Economic activity	OENACE	Periodicity	from
Architectural activities	71.11	Biennal	2009
Engineering; technical consulting services)	71.12	Biennal	2009
Technical testing and analysis	71.2	Biennal	2009
Market research and public opinion polling	73.2	Biennal	2009



Breakdown of turnover by products for legal services



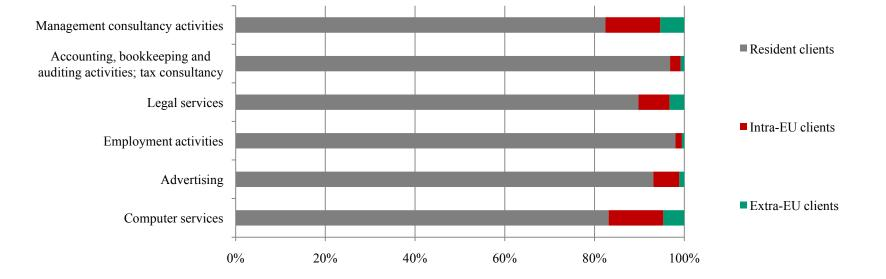


www.statistik.at

Seite 25

Structural Business Statistics

Breakdown of turnover by clients



Q: STATISTIK AUSTRIA, Structural Business Statistics 2008.





FURTHER DEVELOPMENTS

© STATISTIK AUSTRIA



Die Informationsmanager

www.statistik.at

Seite 26

Further Developments



Business Statistics – Further Developments

- Extension of use of administrative sources
- Advanced estimation methods
- Further development of multiple use of statistical information
- New methods for data editing ->
 - Automatic corrections of implausible data
 - Selective editing
- Exclusive use of electronic reporting media A No paper questionnaires for selected surveys from 2013 onwards



Further Developments

Thank You!

Sabine Zach Tel: +43 1 71128 7940 mailto:<u>sabine.zach@statistik.gv.at</u>



Seite 28

